

Property status via API launch kit



















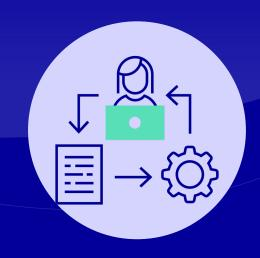












Overview

Overview of property status via API

Benefits

Key benefits for connectivity partners and lodging partners

Getting started

Examples, next steps, and certification details

In the past, lodging partners had to manually review Expedia Partner Central to determine if their listings were live or missing content.


The property status capability of the Lodging Supply GraphQL API will enable lodging partners to retrieve the status of Expedia properties, understand content requirements, and get property IDs in real-time.

Functionality

Lodging partners will gain real-time insight into the status of their properties and visibility into missing content requirements.

Goals

- 1. Go live with new properties faster
- Reduce call volume to your support teams about questions
- Provide actionable tools so partners can selfserve
- Allow partners to maintain visibility into the current state of their listings




How property status via API will help you

Property status will unlock 3 key benefits for you







Reduce churn

real-time, so they're aware of most issues as soon as possible

Increase operational efficiency

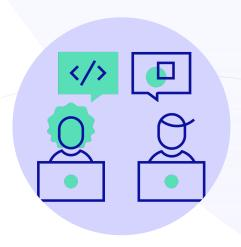
Provide distinct data to lodging partners in Reduce the burden on your support teams by offering data to partners within your connectivity solution

Improve onboarding


Identify onboarding gaps and improve tools to reduce onboarding issues and timeline

How property status via API will help your lodging partners

Property status will unlock 3 key benefits for your lodging partners







Improve visibility

Allow lodging partners to understand the status of their properties to resolve issues more quickly and provide focus

Save time

Unlock partners' ability to more easily onboard properties by understanding the status, content requirements, and issues upfront

Increase bookings

Allow properties to be booked by travelers faster by understanding issues and statuses as soon as possible

Important notes about property status

- The Expedia gueries may not return complete requirements and continue to evolve
 - As minimum content standards develop over time, it's possible additional content elements may be required
- In order to receive the Expedia checks, you must query using your Expedia ID.
 - o In summary, two separate queries must be completed to get the checkpoints for each

How it works

- Request property status and IDs
 - Response will include active status on Expedia sites
 - Expedia checkpoints are still a work in progress; it is not recommended to rely 100% on the checkpoints
- Retrieve the URL to review content
 - The URL that is returned is independent of distribution or status of the listing



Review property status specifications here

 If you have read the documentation and are ready to continue, reach out to your Account Manager to discuss next steps.

Test the Integration



- You will be able to run queries offered by the Lodging Supply GraphQL API in our <u>interactive GraphQL</u> <u>Explorer</u>.
- We will provide a self-test plan to be completed when the development is done.
- Once testing is successfully verified, you will be certified for this capability.

Go live

Once you have been certified by our support teams, you are ready to release this functionality into
production. Communicate with your customers so they know to take advantage of your new capability!

